# EPD

# **Environmental Product Declaration**

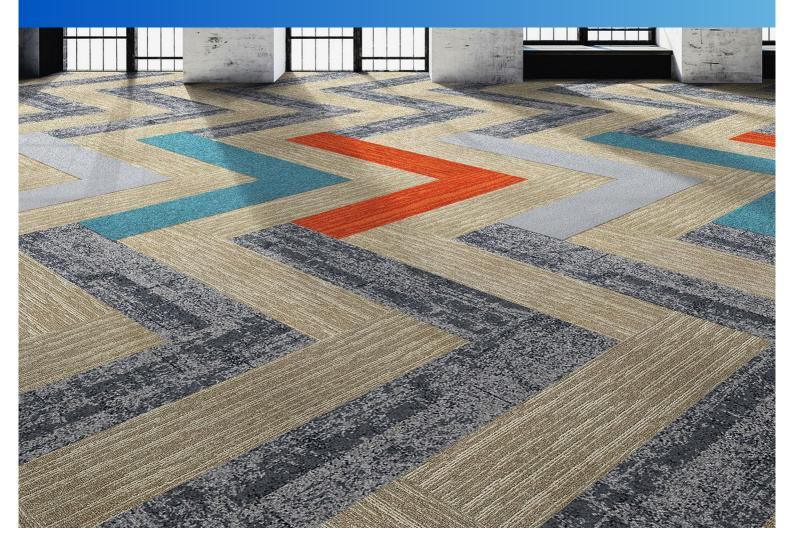
# **Balsan Moquette**

# **Macro-Micro**

surface pile weight: 470 g/m<sup>2</sup> pile material: polyamide 6 with 100% recycled content backing: bitumen based backing

These EPD data are <u>only valid</u> in combination with the environmental product declaration EPD-BAL-20170200-CCA1-EN published by Institut Bauen und Umwelt e.V. (IBU) and a GUT/Prodis license

This data set gives product specific LCA results based on the calculation procedure described in the above mentioned EPD.







# **Calculation method for similar Products of the EPD document**

The EPD document is valid for all products with a surface pile weight lower or equal to the declared maximum pile weight of 1400 g/m<sup>2</sup>.

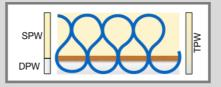
The respective declaration number is EPD-BAL-20170200-CCA1-EN .

This document indicates more specific LCA results for (a) product(s) with identical material compositions and production parameters. The product(s) belong(s) to the same family of products and only differ in its/their pile weight(s).

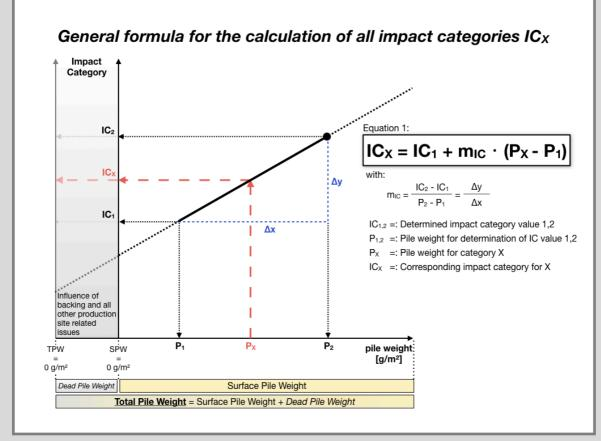
LCA results show a linear correlation with the total pile weight, for all impact categories (IC) and all modules (A-D). It is possible to calculate specific LCA results (IC<sub>x</sub>) for every carpet (x) within the declared group of products in relation to its total pile weight ( $P_x$ ).

The total pile weight (TPW) is the sum of surface pile weight (SPW) and dead pile weight (DPW):

TPW = SPW + DPW



The surface pile weight is the technical relevant value according to EN 1307 and has to be mentioned in technical specification. As shown in the figure below alternatively to the total pile weight the surface pile weight can be used to calculate LCA results (ICx).



Graph 1: General formula for the calculation of all impact categories IC<sub>X</sub>.



## General Information on use stages B1 to B7

LCA results indicate environmental impacts resulting from use stage B1 to B7.

For textile floor coverings only modules B1 (use) and B2 (maintenance) are taken into account. Modules B3 (repair), B4 (replacement), B5 (refurbishment), B6 (operational energy use) and B7 (operational water use) are not relevant during the service life of textile floor coverings.

**Module B1** 'use' includes emissions to the indoor air during the use stage. Relevant emissions only occur in the first year of life (see LCA: Calculation rules).

Module B2 'maintenance' includes cleaning procedures.

#### **Reference service life (RSL)**

The actual service life of textile floor coverings depends on a wide range of various impact factors such as the allocation of the application area to the use class, maintenance, intensity of use and most often fashion and building related aspects. Therefore, technical service life cannot be defined for textile floor coverings.

#### Total environmental impacts from module B2

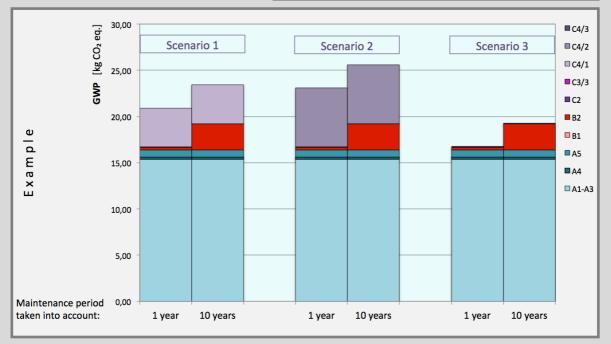
Total environmental impacts have to be calculated by taking into account the service life of textile floor coverings. Therefore, the assumed real life (ARSL) has to be used for the calculation of total environmental impacts taking into account the expected use conditions (see RSL). Module B2 (maintenance) is depending on the service life.

Values for module B2 given in the result tables are indicated for the period of one year. They have to be multiplied by the ARSL of the textile floor covering taking into account building related aspects.

The influence of the maintenance period on the Global Warming Potential (GWP) of the whole life cycle of a textile floor covering - differentiated for 3 end-of-life scenarios - is illustrated in the graph below.

3 end-of-life scenarios:

Scenario 1: 100 % Landfill disposal Scenario 2: 100 % Municipal waste incineration Scenario 3: 100 % Recycling in the cement industry



Graph 2: Global Warming Potential (GWP) - aggregation of module A to module C - taking into account a maintenance period of 1 year compared to a maintenance period of 10 years - for the three declared end-of-life scenarios.



# 1. Information on the product Macro-Micro

# **Product description**

Name	Value					
Type of manufacture	tufted tiles	-				
Yarn type	polyamide 6 with 100% recycled content	-				
Total pile weight	850	g/m <sup>2</sup>				
Surface pile weight	470	g/m <sup>2</sup>				
Dead pile weight	380	g/m <sup>2</sup>				
Secondary backing	bitumen based backing	-				
Product Form	tiles 50 cm x 50 cm	-				
Max. total carpet weight	5010	g/m <sup>2</sup>				

#### Base materials / Ancillary materials

Name	Value for category					
Polyamide 6	17,0	%				
Polyester	4,8	%				
Mineral filler	58,1	%				
SBR-Latex	3,5	%				
Bitumen	15,9	%				
Glass fibre	0,7	%				
Additives	0,1	%				
Recycled content out of total weight	20	%				

# LCA: Declared Unit

Name	Value for category	Unit
Declared unit	1,0	m <sup>2</sup>
Conversion factor to 1 kg	0,20	m²/kg
Mass reference	5,01	kg/m <sup>2</sup>

# LCA: Scenarios and additional technical information

#### All indicated values refer to the declared functional unit

#### Transport to the construction site (A4)

Name	Value for category	Unit
Litres of fuel (truck, EURO 0-5 mix)	0,0100	m <sup>2</sup>
Transport distance	700	m²/kg
Capacity utilisation (including empty runs)	85	kg/m <sup>2</sup>

#### Installation in the building (A5)

Name	Value for category	Unit
Material lost	0,15	kg

#### Maintenance (B2)

Indication per m<sup>2</sup> and year

Name	Value for category	Unit
Maintenance cycle (wet cleaning)	1,5	1/year
Maintenance cycle (vacuum cleaning)	208	1/year
Water consumption (wet cleaning)	0,004	m <sup>3</sup>
Cleaning agent (wet cleaning)	0,09	kg
Electricity consumption	0,314	kWh

#### End of Life (C1-C4)

Name	Value for category	Unit
Collected as mixed construction waste (scenario 1 and 2)	5,01	kg/m <sup>2</sup>
Collected separately (scenario 3)	5,01	kg/m <sup>2</sup>
Landfilling (scenario 1)	5,01	kg/m <sup>2</sup>
Energy recovery (scenario 2)	5,01	kg/m <sup>2</sup>
Energy recovery (scenario 3)	2,06	kg/m <sup>2</sup>
Recycling (scenario 3)	2,94	kg/m <sup>2</sup>



## LCA: Results for Macro-Micro

(calculated with a total pile weight of 850 g/m<sup>2</sup>)

(X = Included in LCA; MDN = Module not declared)

The declared result figures in module B2 have to be multiplied by the assumed service time (in years) of the floor covering in the building considered (see chapter: 'General Information on use stages B1 to B7').

#### Information on un-declared modules:

Modules B3 - B7 are not relevant during the service life of the carpet and are therefore not declared. Modules C1, C3/1, C4/2 and C4/3 cause no additional impact and are therefore not declared. Module C2 represents the transport for scenarios 1, 2 and 3.

## Description of the system boundary

State of production State of construction phase State of use End of life state Credits and loads after life stop of use / demolition waste management reuse, recovery and recycling potential raw material supply manufacturing maintenance replacemen installation water use transport transport renewal energy use disposal delivery repair use B2 B3 B4 D A1 X A2 A3 X A4 X A5 B1 B5 B6 B7 C1 C2 C3 X C4 MND MND MND X XX X MND

# Results for the LCA - Environmental impact: 1 m<sup>2</sup> floor covering

Para- meter	Unit	A1-A3	<b>A</b> 4	A5	B1	B2	C2	C3/2	C3/3	C4/1	D/A5	D/1	D/2	D/3
GWP	[kg CO2-eq]	7,36E+00	2,08E-01	5,78E-01	0,00E+00	3,32E-01	1,17E-02	5,44E+00	3,09E-02	3,58E-01	-1,39E-01	0,00E+00	-2,41E+00	-5,31E-01
ODP	[kg CFC11-eq]	3,87E-08	6,99E-14	1,14E-09	0,00E+00	1,26E-08	3,90E-15	2,07E-12	1,38E-12	8,81E-13	-2,59E-12	0,00E+00	-4,47E-11	-1,35E-11
AP	[kg SO2-eq]	2,06E-02	8,77E-04	7,63E-04	0,00E+00	1,34E-03	4,89E-05	3,15E-03	8,83E-05	9,90E-04	-2,14E-04	0,00E+00	-3,71E-03	-2,07E-03
EP	[kg PO4)3-eq]	5,12E-03	2,19E-04	1,87E-04	0,00E+00	3,21E-04	1,22E-05	7,76E-04	7,99E-06	9,82E-04	-2,27E-05	0,00E+00	-3,92E-04	-2,15E-04
POCP	[kg ethen-eq]	1,53E-03	-3,58E-04	4,21E-05	6,29E-05	1,62E-04	-2,00E-05	2,06E-04	5,63E-06	1,13E-04	-2,05E-05	0,00E+00	-3,55E-04	-2,70E-04
ADPE	[kg Sb-eq]	7,23E-06	1,67E-08	2,23E-07	0,00E+00	1,14E-06	9,36E-10	2,29E-07	1,24E-08	7,43E-08	-2,66E-08	0,00E+00	-4,57E-07	-1,96E-07
ADPF	[MJ]	1,32E+02	2,88E+00	4,09E+00	0,00E+00	6,89E+00	1,60E-01	2,91E+00	3,30E-01	5,15E+00	-1,95E+00	0,00E+00	-3,38E+01	-7,55E+01

Caption **GWP** = Global warming potential; **ODP** = Depletion potential of the stratospheric ozone layer; **AP** = Acidification potential of land and water; **EP** = Eutrophication potential; **POCP** = Formation potential of tropospheric ozone photochemical oxidants; **ADPE** = Abiotic depletion potential for non-fossil resources; **ADPF** = Abiotic depletion potential for fossil resources



Resu	Results for the LCA - Resource use: 1 m <sup>2</sup> floor covering													
Para- meter	Unit	A1-A3	A4	A5	B1	B2	C2	C3/2	C3/3	C4/1	D/A5	D/1	D/2	D/3
PERE	[MJ]	3,27E+01	1,45E-01	9,89E-01	0,00E+00	9,87E-01	8,09E-03	4,20E-01	1,85E-01	3,92E-01	-3,49E-01	0,00E+00	-6,01E+00	-5,26E-01
PERM	[MJ]	0,00E+00	0,00E+00	0,00E+00	0,00E+00	0,00E+00	0,00E+00	0,00E+00						
PERT	[MJ]	3,27E+01	1,45E-01	9,89E-01	0,00E+00	9,87E-01	8,09E-03	4,20E-01	1,85E-01	3,92E-01	-3,49E-01	0,00E+00	-6,01E+00	-5,26E-01
PENRE	[MJ]	9,90E+01	2,89E+00	4,42E+00	0,00E+00	8,05E+00	1,61E-01	4,63E+01	4,35E+01	5,35E+00	-2,35E+00	0,00E+00	-4,07E+01	-7,60E+01
PENRM	[MJ]	4,30E+01	0,00E+00	0,00E+00	0,00E+00	0,00E+00	0,00E+00	-4,30E+01	-4,30E+01	0,00E+00	0,00E+00	0,00E+00	0,00E+00	0,00E+00
PENRT	[MJ]	1,42E+02	2,89E+00	4,42E+00	0,00E+00	8,05E+00	1,61E-01	3,28E+00	5,42E-01	5,35E+00	-2,35E+00	0,00E+00	-4,07E+01	-7,60E+01
SM	[kg]	1,19E+00	0,00E+00	3,47E-02	0,00E+00	0,00E+00	0,00E+00	0,00E+00	0,00E+00	0,00E+00	0,00E+00	0,00E+00	0,00E+00	2,95E+00
RSF	[MJ]	0,00E+00	0,00E+00	0,00E+00	0,00E+00	0,00E+00	0,00E+00	0,00E+00						
NRSF	[MJ]	0,00E+00	0,00E+00	0,00E+00	0,00E+00	0,00E+00	0,00E+00	7,30E+01						
FW	[m³]	8,95E-01	2,68E-04	2,74E-02	0,00E+00	4,25E-03	1,50E-05	2,01E-02	2,63E-04	1,28E-05	-4,98E-04	0,00E+00	-8,59E-03	-6,83E-03

PERE = Use of renewable primary energy excluding renewable primary energy resources used as raw materials; PERT = Total use of renewable primary energy resources; PENRE = Use of non-renewable primary energy excluding non-renewable primary energy resources used as raw materials; PERT = Total use of non-renewable primary energy resources used as raw materials; PENRM = Use of non-renewable primary energy resources used as raw materials; PENRM = Use of non-renewable primary energy resources used as raw materials; PENRM = Use of non-renewable primary energy resources used as raw materials; PENRM = Use of non-renewable primary energy resources used as raw materials; PENRM = Use of non-renewable primary energy resources used as raw materials; PENRM = Use of non-renewable primary energy resources; PENR

# Results for the LCA - Output flows and waste categories: 1 m<sup>2</sup> floor covering

Para- meter	Unit	A1-A3	A4	A5	B1	B2	C2	C3/2	C3/3	C4/1	D/A5	D/1	D/2	D/3
HWD	[kg]	2,72E-03	1,52E-07	7,96E-05	0,00E+00	1,13E-09	8,47E-09	2,05E-08	2,20E-10	2,07E-08	-5,66E-10	0,00E+00	-9,75E-09	-2,11E-09
NHWD	[kg]	2,90E-01	2,21E-04	5,27E-02	0,00E+00	8,17E-03	1,24E-05	1,34E+00	3,56E-04	5,00E+00	-8,28E-04	0,00E+00	-1,43E-02	-1,25E-01
RWD	[kg]	3,83E-03	3,94E-06	1,20E-04	0,00E+00	3,81E-04	2,20E-07	1,46E-04	8,43E-05	8,10E-05	-1,60E-04	0,00E+00	-2,75E-03	-1,74E-04
CRU	[kg]	0,00E+00	0,00E+00	0,00E+00	0,00E+00									
MFR	[kg]	4,88E-02	0,00E+00	1,44E-03	0,00E+00	0,00E+00	0,00E+00	0,00E+00	2,95E+00	0,00E+00	0,00E+00	0,00E+00	0,00E+00	0,00E+00
MER	[kg]	0,00E+00	2,07E+00	0,00E+00	0,00E+00	0,00E+00	0,00E+00	0,00E+00						
EEE	[MJ]	0,00E+00	0,00E+00	4,57E-01	0,00E+00	0,00E+00	0,00E+00	7,87E+00	0,00E+00	0,00E+00	0,00E+00	0,00E+00	0,00E+00	0,00E+00
EET	[MJ]	0,00E+00	0,00E+00	1,10E+00	0,00E+00	0,00E+00	0,00E+00	1,90E+01	0,00E+00	0,00E+00	0,00E+00	0,00E+00	0,00E+00	0,00E+00

 HWD = Hazardous waste disposed;
 NHWD = Non-hazardous waste disposed;
 RWD = Radioactive waste disposed;
 CRU = Components for re-use;
 MFR = Materials for recycling;

 MER = Materials for energy recovery;
 EEE = Exported electrical energy;
 EEE = Exported thermal energy

# **ENVIRONMENTAL PRODUCT DECLARATION**

as per /ISO 14025/ and /EN 15804/

Owner of the Declaration	Balsan
Programme holder	Institut Bauen und Umwelt e.V. (IBU)
Publisher	Institut Bauen und Umwelt e.V. (IBU)
Declaration number	EPD-BAL-20170200-CCA1-EN
Issue date	06/12/2017
Valid to	05/12/2022

Tufted carpet tiles, pile material polyamide 6 with 100% recycled content, maximum total pile weight 1400 g/m<sup>2</sup>, bitumen based heavy backing

# BALSAN



www.ibu-epd.com / https://epd-online.com



# **General Information**

#### Balsan

#### Programme holder

IBU - Institut Bauen und Umwelt e.V. Panoramastr. 1 10178 Berlin Germany

## Declaration number

EPD-BAL-20170200-CCA1-EN

This Declaration is based on the Product Category Rules: Floor coverings, 07.2016 (PCR tested and approved by the SVR)

# **Issue date** 06/12/2017

00/12/2017

Valid to 05/12/2022

Wermanes

Prof. Dr.-Ing. Horst J. Bossenmayer (President of Institut Bauen und Umwelt e.V.)

Mann

Dr. Burkhart Lehmann (Managing Director IBU)

# Product

#### Product description / Product definition

Tufted carpet tiles or planks having a surface pile of solution dyed polyamide 6 with 100% recycled content, a polyester primary backing with 90% recycled content and a bitumen based heavy backing with a fibre glass reinforcement and a polyester fleece backing. For a total carpet weight of 5560 g/m<sup>2</sup> the recycled content amounts to 28%.

The declaration applies to a group of products with a maximum total pile weight of 1400 g/m<sup>2</sup>.

The LCA results are calculated for products with the maximum total pile weight.

LCA results for product groups having a lower total pile weight can be taken from the corresponding tables of the annex. The LCA results always refer to the highest

## Tufted carpet tiles,

pile material PA 6, 100% recycled, max. total pile weight 1400 g/m<sup>2</sup>, bitumen based heavy backing

#### Owner of the Declaration

Balsan Corbilly - D14 36330 Arthon France

#### **Declared product / Declared unit**

1 m<sup>2</sup> tufted carpet tiles having a surface pile of polyamide 6 with 100% recycled content.

#### Scope:

The manufacturer declaration applies to a group of similar products with a maximum total pile weight of 1400 g/m<sup>2</sup>.

The products are produced in the Balsan manufacturing sites Arthon (tufting and precoating) and Neuvy-Saint-Sépulchre, France (back coating).

LCA results for product groups having a lower total pile weight can be taken from the corresponding tables of the annex. Specific data can be calculated by using equation 1 given in the annex (see annex chapter: 'General Information on the annex').

The declaration is only valid in conjunction with a valid GUT-/PRODIS/ license of the product.

The owner of the declaration shall be liable for the underlying information and evidence; the IBU shall not be liable with respect to manufacturer information, life cycle assessment data and evidences.

#### Verification

The CEN Norm /EN 15804/ serves as the core PCR

Independent verification of the declaration according to /ISO 14025/

internally x externally

chindle,

Angela Schindler (Independent verifier appointed by SVR)

total pile weight of the corresponding pile weight category.

Results for similar products with any other total pile weight can be calculated by using equation 1 given in the annex (see annex chapter: 'General Information on the annex').

For the placing on the market of the product in the EU/EFTA (with the exception of Switzerland) Regulation (EU) No. 305/2011 /CPR/ applies. The Declaration of Performance of the products taking into consideration /EN 14041/ and the CE-marking of the products can be found on the manufacturer's technical information section.



#### Application

According to the use class as defined in /EN 1307/ the products can be used in all professional area which require class 33 or less.



#### **Technical Data**

Name	Value	Unit
Draduat Form	Tiles 50 cm x 50 cm	
Product Form	planks 100 cm x 25 cm	-
Type of manufacture	Tufted tiles	-
Vara tura	Polyamide 6	
Yarn type	100 % recycled	-
Secondary backing	Bitumen based heavy	
Secondary backing	backing	-
Total pile weight	max. 1400	g/m²
Total carpet weight	max. 5560	g/m²

Additional product properties in accordance with /EN 1307/ and performance data of the product in accordance with the Declaration of Performance with respect to its Essential Characteristics according to /EN 14041/ can be found on the Product Information System /PRODIS/ using the /PRODIS/ registration number of the product (www.pro-dis.info) or on the manufacturer's technical information section (www.balsan.com).

# Base materials / Ancillary materials

Name	Value	Unit
Polyamide 6	25.2	%
Polyester	4.3	%
Mineral filler	52,4	%
SBR-latex	3.1	%
Bitumen	14.3	%
Glass fibre	0.6	%
Additives	0.1	%

The products are registered in the GUT-/PRODIS/ Information System. The /PRODIS/ system ensures the compliance with limitations of various chemicals and VOC-emissions and a ban on use of all substances that are listed as 'Substances of Very High Concern' (SVHC) under /REACH/.

#### **Reference service life**

A calculation of the reference service life according to /ISO 15686/ is not possible.

The service life of textile floor coverings strongly depends on the correct installation taking into account the declared use classification and the adherence to cleaning and maintenance instructions. A minimum service life of 10 years can be assumed, technical service life can be considerably longer.

# LCA: Calculation rules

#### **Declared Unit**

Name	Value	Unit
Declared unit	1	m <sup>2</sup>
Conversion factor to 1 kg	0.18	m²/kg
Mass reference	5.56	kg/m <sup>2</sup>

The declared unit refers to 1 m<sup>2</sup> produced textile floor covering. Output of module A5 'Assembly' is 1 m<sup>2</sup> installed textile floor covering.

#### System boundary

Type of EPD: Cradle-to-grave

System boundaries of modules A, B, C, D:

#### A1-A3 Production:

Energy supply and production of the basic material, processing of secondary material, auxiliary material, transport of the material to the manufacturing site, emissions, waste water treatment, packaging material and waste processing up to the landfill disposal of residual waste (except radioactive waste). Benefits for generated electricity and steam due to the incineration of production waste are aggregated.

#### A4 Transport:

Transport of the packed textile floor covering from factory gate to the place of installation.

#### A5 Installation:

Installation of the textile floor covering, processing of installation waste and packaging waste up to the landfill disposal of residual waste (except radioactive waste), the production of the amount of carpet that occurs as installation waste including its transport to the place of installation.

Generated electricity and steam due to the incineration of waste are listed in the result table as exported energy.

Preparing of the floor and auxiliary materials (adhesives, fixing agents, PET connectors) are beyond the system boundaries and not taken into account.

#### <u>B1 Use:</u>

Indoor emissions during the use stage. After the first year, no product related VOC emissions are relevant due to known VOC decay curves of the product.

#### **B2** Maintenance:

Cleaning of the textile floor covering for a period of 1 year:

Vacuum cleaning – electricity supply Wet cleaning – electricity, water consumption, production of the cleaning agent, waste water treatment.

The declared values in this module have to be multiplied by the assumed service life of the floor covering in the building in question (see annex, chapter 'General information on use stage').



#### <u>B3 - B7:</u>

The modules are not relevant and therefore not declared.

#### C1 De-construction:

The floor covering is de-constructed manually and no additional environmental impact is caused.

#### C2 Transport:

Transport of the carpet waste to a landfill, to the municipal waste incineration plant (MWI) or to the waste collection facility for recycling.

#### C3 Waste processing:

C3-1: Landfill disposal need no waste processing. C3-2: Impact from waste incineration (plant with R1>0.6), generated electricity and steam are listed in the result table as exported energy. C3-3: Collection of the carpet waste, waste processing (granulating).

#### C4 Disposal

C4-1: Impact from landfill disposal, C4-2: The carpet waste leaves the system in module C3-2, C4-3: The pre-processed carpet waste leaves the system in module C3-3

## LCA: Scenarios and additional technical information

The following information refer to the declared modules and are the basis for calculations or can be used for further calculations. The indicated values refer to the declared functional unit of all products with a total pile weight up to 1400 g/m<sup>2</sup>.

#### Transport to the construction site (A4)

Name	Value	Unit
Litres of fuel (truck, EURO 0-5 mix)	0.011	l/100km
Transport distance	700	km
Capacity utilisation (including empty runs)	85	%

#### Installation in the building (A5)

Name	Value	Unit
Material loss	0.17	kg
Packaging waste and installation was	te are co	nsidered

to be incinerated in a municipal waste incineration plant.

Preparation of the floor and auxiliaries (adhesives, fixing agents, PET connectors etc.) are not taken into account.

#### Maintenance (B2)

Indication per m<sup>2</sup> floor covering and per year (see annex, chapter 'General Information on use stage')

Name	Value	Unit
Maintenance cycle (wet cleaning)	1.5	1/year
Maintenance cycle (vacuum cleaning)	208	1/year
Water consumption (wet cleaning)	0.004	m <sup>3</sup>
Cleaning agent (wet cleaning)	0.09	kg
Electricity consumption	0.314	kWh

Further information on cleaning and maintenance see www.balsan.com

#### End of Life (C1-C4)

Three different end-of-life scenarios are declared and the results are indicated separately in module C. Each scenario is calculated as a 100% scenario.

#### D Recycling potential:

D-A5: Benefits for generated energy due to incineration of packaging and installation waste (incineration plant with R1 > 0.6), D-1: Benefits for generated energy due to landfill disposal of carpet waste at the end-of-life,

D-2: Benefits for generated energy due to incineration of carpet waste at the end-of-life (incineration plant with R1 > 0.6),

D-3: Benefits for saved fossil energy and saved inorganic material due to recovery of the carpet in a cement plant at the end-of-life, transport from the reprocessing plant to the cement kiln.

#### Comparability

Basically, a comparison or an evaluation of EPD data is only possible if all the data sets to be compared were created according to /EN 15804/ and the building context, respectively the product-specific characteristics of performance, are taken into account. Background data are taken from the /GaBi database 2017/, service pack 33 and from the /ecoinvent 3.3/ database.

Scenario 1: 100% landfill disposal

Scenario 2: 100% municipal waste incineration (MWI) with R1>0.6

Scenario 3: 100% recycling in the cement industry

If combinations of these scenarios have to be calculated this should be done according to the following scheme:

EOL-impact = x% impact (Scenario 1) + y% impact (Scenario 2)

+ z% impact (Scenario 3)

Name	Value	Unit
Collected as mixed construction waste (scenario 1 and 2)	5.56	kg
Collected separately (scenario 3)	5.56	kg
Landfilling (scenario 1)	5.56	kg
Energy recovery (scenario 2)	5.56	kg
Energy recovery (scenario 3)	2.615	kg
Recycling (scenario 3)	2.945	kg

# Reuse, recovery and/or recycling potentials (D), relevant scenario information

Recovery or recycling potentials due to the three endof-life scenarios (module C) are indicated separately.

#### <u>Recycling in the cement industry (scenario 3)</u> NDZ e.V./

The organic material of the carpet is used as secondary fuel in a cement kiln. It mainly substitutes for lignite (61.9%), hard coal (26.8%) and petrol coke (11.3%).

The inorganic material is substantially integrated in the cement clinker and substitutes for original material input.



## LCA: Results

The results refer to all declared products with a maximum total pile weight of 1400 g/m<sup>2</sup>.

LCA results for product groups having a lower total pile weight can be taken from the corresponding tables of the annex. The LCA results always refer to the highest total pile weight of the corresponding pile weight category. Results for similar products with any other total pile weight can be calculated by using equation 1 given in the annex (see annex chapter: 'General Information on the annex').

The declared result figures in module B2 have to be multiplied by the assumed service life (in years) of the floor covering in the building under consideration (see annex, chapter 'General Information on use stage').

#### Information on un-declared modules:

Modules B3 - B7 are not relevant during the service life of the carpet and are therefore not declared. Modules C1, C3/1, C4/2 and C4/3 cause no additional impact (see "LCA: Calculation rules") and are therefore not declared. Module C2 represents the transport for scenarios 1, 2 and 3. Column D represents module D/A5. The CML characterisation factors version April 2015 are applied.

RIPT							INCLU		LCA; N	IND =	MOD	ULE	NOT D	DECLA	RED)
OUCT S	STAGE	ON PRO	OCESS		USE STAGE				END OF LIFE STAGE			LC BEYO SY:	TITS AND ADS ND THE STEM DARIES		
Transport	Manufacturing	Transport from the gate to the site	Assembly	Use	Maintenance	Repair Rentarement	Refurbishment	Operational energy use	Operational water use	De-construction demolition	Transport	Waste processing	Disposal	Reuse- Recovery-	Recycling- potential
A2	A3	A4	A5	B1	B2	33 B	4 B5	B6	B7	C1	C2	C3	C4		D
Х	X	X	Х	X	X M	ND M		MND	MND	MND	Х	X	X		Х
LTS	OF TH	IE LCA	A - ENV	IRONM	IENTAI		CT: 1 m	<sup>2</sup> floorc	overin	g			·	÷	
U	nit	A1-A3	A4	A5	B1	B2	C2	C3/2	C3/3	C4/1	C	<b>b</b>	D/1	D/2	D/3
		-	_					_		_				-3.08E+0	-6.39E-1
			_							_					
											-				-2.45E-3 -2.55E-4
			-3.96E-	4 5.91E-{	5 6.29E-	5 1.62E-		-	6.25E-6	3 1.26E-	4 -2.35	5E-5		-4.54E-4	-3.19E-4
		_		-				_						-5.87E-7	-2.08E-7 -9.35E+1
ILTS eter	OF TH Unit [MJ] 4 [MJ] 6 [MJ] 4	<b>IE LCA</b> <b>A1-A3</b> 1.44E+1 0.00E+0 1.44E+1	A-RES A4 1.60E-1 0.00E+0 1.60E-1	fossil OURCI A5 1.33E+0 0.00E+0 1.33E+0	<b>B1</b> 0.00E+0 0.00E+0 0.00E+0	s; ADPF = 1 m <sup>2</sup> fl B2 9.87E-1 0.00E+0 9.87E-1	Abiotic de OORCOVE 8.98E-3 0.00E+0 8.98E-3	C3/2           4.69E-1           0.00E+0           4.69E-1	<b>C3/3</b> 2.05E-1 0.00E+0 2.05E-1	C4/1 4.35E-1 0.00E+( 4.35E-1	D -4.01 0.00E -4.01	E-1 ( E+0 ( E-1 (	<b>D/1</b> 0.00E+0 0.00E+0 0.00E+0	D/2 -7.73E+0 0.00E+0 -7.73E+0	<b>D/3</b> -6.14E-1 0.00E+0 -6.14E-1
											_				-9.40E+1 0.00E+0
=	[MJ] ^ [kg] ^ [MJ] ( [MJ] ( [m <sup>3</sup> ] ^	1.79E+0 0.00E+0 0.00E+0 1.47E+0	0.00E+0 0.00E+0 0.00E+0 2.97E-4	5.41E+0 5.26E-2 0.00E+0 0.00E+0 4.42E-2	0.00E+0 0.00E+0 0.00E+0 0.00E+0	8.05E+0 0.00E+0 0.00E+0 0.00E+0 4.25E-3	1.79E-1 0.00E+0 0.00E+0 0.00E+0 1.66E-5	3.88E+0 0.00E+0 0.00E+0 0.00E+0 2.32E-2	6.01E-1 0.00E+0 0.00E+0 0.00E+0 2.92E-4	0.00E+0 0.00E+0 0.00E+0 1.42E-5	0.00E 0.00E 0.00E 0.00E 5 -5.72	E+0 () E+0 () E+0 () E-4 ()	0.00E+0 0.00E+0 0.00E+0 0.00E+0		-9.40E+1 2.95E+0 0.00E+0 9.06E+1 -8.39E-3
PERE = Use of renewable primary energy excluding renewable primary energy resources used as raw materials; PERM = Use of renewable primary energy resources used as raw materials; PERT = Total use of renewable primary energy resources; PENRE = Use of non-renewable primary energy resources used as raw materials; PERT = Total use of non-renewable primary energy resources; SM = Use of secondary material; RSF = Use of renewable primary energy resources; SM = Use of secondary material; RSF = Use of renewable secondary fuels; NRSF = Use of non-renewable primary energy resources; SM = Use of non-renewable primary energy resources; SM = Use of secondary material; RSF = Use of renewable secondary fuels; NRSF = Use of non-renewable secondary fuels; FW = Use															
of se			\ – OU <sup>.</sup>	TPUT F	LOWS	AND W	ASTE (	CATEGO	ORIES:						
of se	:overi		A – OU A4	TPUT F A5	LOWS B1	AND W	C2	CATEGO C3/2	C3/3	C4/1	D		D/1	D/2	D/3
of se	Coverii Unit [kg] 4	ng A1-A3 4.47E-3	<b>A4</b> 1.68E-7	<b>A5</b> 1.31E-4	<b>B1</b> 0.00E+0	<b>B2</b> 1.13E-9	<b>C2</b> 9.40E-9	<b>C3/2</b> 2.07E-8	<b>C3/3</b> 2.44E-10	<b>C4/1</b>	6.48E	E-10 (	0.00E+0	-1.25E-8	-3.57E-9
of se	Coverii Unit [kg] 4 [kg] 3	<b>A1-A3</b> 4.47E-3 3.11E-1	<b>A4</b> 1.68E-7 2.44E-4	<b>A5</b> 1.31E-4 5.34E-2	<b>B1</b> 0.00E+0 0.00E+0	<b>B2</b> 1.13E-9 8.17E-3	<b>C2</b> 9.40E-9 1.37E-5	<b>C3/2</b> 2.07E-8 1.34E+0	<b>C3/3</b> 2.44E-10 3.96E-4	<b>C4/1</b> 2.30E-8 5.55E+0	6.48E	E-10 0	0.00E+0 0.00E+0	-1.25E-8 -1.84E-2	-3.57E-9 -1.25E-1
of se	Coverii Unit [kg] 4 [kg] 4	<b>A1-A3</b> 4.47E-3 3.11E-1 4.19E-3	<b>A4</b> 1.68E-7 2.44E-4 4.36E-6	<b>A5</b> 1.31E-4 5.34E-2 1.31E-4	<b>B1</b> 0.00E+0 0.00E+0 0.00E+0	<b>B2</b> 1.13E-9 8.17E-3 3.81E-4	C2 9.40E-9 1.37E-5 2.44E-7	<b>C3/2</b> 2.07E-8 1.34E+0 1.64E-4	<b>C3/3</b> 2.44E-10 3.96E-4 9.35E-5	<b>C4/1</b> 2.30E-8 5.55E+0 8.99E-8	6.48E	E-10 ( E-4 ( E-4 (	0.00E+0 0.00E+0 0.00E+0	-1.25E-8 -1.84E-2 -3.53E-3	-3.57E-9 -1.25E-1 -2.01E-4
of se	Covering           Unit           [kg]           [kg]           [kg]           [kg]	A1-A3 4.47E-3 3.11E-1 4.19E-3 0.00E+0	<b>A4</b> 1.68E-7 2.44E-4	<b>A5</b> 1.31E-4 5.34E-2	<b>B1</b> 0.00E+0 0.00E+0	<b>B2</b> 1.13E-9 8.17E-3 3.81E-4 0.00E+0	C2 9.40E-9 1.37E-5 2.44E-7 0.00E+0	<b>C3/2</b> 2.07E-8 1.34E+0 1.64E-4	<b>C3/3</b> 2.44E-10 3.96E-4 9.35E-5 0.00E+0	C4/1 2.30E-6 5.55E+( 8.99E-5 0.00E+(	6.48E -6.48E -9.50 -1.83 0.00E	E-10 () E-4 () E-4 () E+0 ()	0.00E+0 0.00E+0 0.00E+0	-1.25E-8 -1.84E-2	-3.57E-9 -1.25E-1
of se	Overing           Unit         (kg)         4           [kg]         4         4	A1-A3           4.47E-3           3.11E-1           4.19E-3           0.00E+0           7.59E-2	A4 1.68E-7 2.44E-4 4.36E-6 0.00E+0	A5 1.31E-4 5.34E-2 1.31E-4 0.00E+0 2.23E-3 0.00E+0	B1 0.00E+0 0.00E+0 0.00E+0 0.00E+0 0.00E+0 0.00E+0	B2 1.13E-9 8.17E-3 3.81E-4 0.00E+0 0.00E+0 0.00E+0	C2 9.40E-9 1.37E-5 2.44E-7 0.00E+0 0.00E+0 0.00E+0	2.07E-8 1.34E+0 1.64E-4 0.00E+0 0.00E+0 0.00E+0	C3/3 2.44E-10 3.96E-4 9.35E-5 0.00E+0 2.95E+0 2.62E+0	C4/1 2.30E-8 5.55E+1 8.99E-5 0.00E+1 0.00E+1 0.00E+1	-6.48E           -9.50           -1.83           0.00E           0.00E           0.00E	E-10 ( E-4 ( E-4 ( E-4 ( E+0 ( E+0 ( E+0 ( E+0 (	0.00E+0 0.00E+0 0.00E+0 0.00E+0 0.00E+0 0.00E+0	-1.25E-8 -1.84E-2 -3.53E-3 0.00E+0	-3.57E-9 -1.25E-1 -2.01E-4 0.00E+0
of se	Covering           Unit         [kg]           [kg]         4           [kg]         4           [kg]         4           [kg]         6           [kg]         7	A1-A3           4.47E-3           3.11E-1           4.19E-3           0.00E+0           7.59E-2           0.00E+0           0.00E+0           0.00E+0           0.00E+0	A4 1.68E-7 2.44E-4 4.36E-6 0.00E+0 0.00E+0 0.00E+0 0.00E+0	<b>A5</b> 1.31E4 5.34E-2 1.31E4 0.00E+0 2.23E-3	B1 0.00E+0 0.00E+0 0.00E+0 0.00E+0 0.00E+0 0.00E+0 0.00E+0	B2 1.13E-9 8.17E-3 3.81E-4 0.00E+0 0.00E+0 0.00E+0 0.00E+0	C2 9.40E-9 1.37E-5 2.44E-7 0.00E+0 0.00E+0 0.00E+0 0.00E+0	2.07E-8 1.34E+0 1.64E-4 0.00E+0 0.00E+0 0.00E+0	C3/3 2.44E-10 3.96E-4 9.35E-5 0.00E+0 2.95E+0 2.62E+0 0.00E+0	C4/1 2.30E-{ 5.55E+( 8.99E-{ 0.00E+( 0.00E+( 0.00E+( 0.00E+(	-6.48E           -9.50           -1.83           0.00E           0.00E           0.00E           0.00E           0.00E           0.00E	E-10 ( E-4 ( E-4 ( E-4 ( E-4 ( E+0 ( E+0 ( E+0 ( E+0 ( E+0 (	0.00E+0 0.00E+0 0.00E+0 0.00E+0 0.00E+0 0.00E+0 0.00E+0	-1.25E-8 -1.84E-2 -3.53E-3 0.00E+0 0.00E+0	-3.57E-9 -1.25E-1 -2.01E-4 0.00E+0 0.00E+0 0.00E+0 0.00E+0
	A2 X LTS U Kg CF Kg SS Kg SS Kg PC Kg SS Kg SS Kg SS Kg CF Kg SS Kg SS Kg CF Kg SS Kg SS Kg CF Kg SS Kg SS Kg SS Kg CF Kg SS Kg SS K	A2         A3           X         X           Unit         K           [kg CO2-Eq.]         [kg CO2-Eq.]           [kg CC11-Eq.]         [kg CO2-Eq.]           [kg CO2-Eq.]         [kg CO2-Eq.]           [kg CO2-Eq.]         [kg CO2-Eq.]           [kg CO2-Eq.]         [kg CO2-Eq.]           [kg SO2-Eq.]         [MJ]           [kg SD-Eq.]         [MJ]           [kg CO2-Eq.]         [MJ]           [kg SD-Eq.]         [MJ]           [kg SD-Eq.]         [MJ]           [kg CO2-Eq.]         [MJ]           [kg SD-Eq.]         [MJ]           [kg CO2-Eq.]         [MJ]           [kg SD-Eq.]         [MJ]           [kg CO2-Eq.]         [MJ]           [M]         [MJ]           [M]         [MJ]           [M]         [M]           [M]         [M]           [M]         [M]           [M]         [M]           [M]         [	DUCT STAGEON PRISTTotomSTATotomSTATotomSTATotomSTATotomSTATotomSTATotomSTATotomSTATotomStaA2A3A4A4XXXXLTS OF THE LCAUnitA1-A3[kg CO2-Eq.]1.02E+/[kg CC11-Eq.]6.25E-8[kg CO2-Eq.]2.91E-2[kg CPC11-Eq.]6.25E-8[kg CPC11-Eq.]8.87E-6[kg SD2-Eq.]8.87E-6[kg SD2-Eq.]8.87E-6[kg SD2-Eq.]8.87E-6[kg SD2-Eq.]8.87E-6[kg SD2-Eq.]8.87E-6[kg MJ]1.63E+2[kg MJ]4.30E+1MJ]1.32E+2MMJ4.30E+1MJ]1.75E+2[kg]1.79E+0[MJ]0.00E+0[m]1.47E+0PEREUse of mPEREUse of m[m]1.47E+0PEREUse of m[m]1.47E+0PEREUse of m[m]1.47E+0PEREUse of m[m]1.47E+0PEREUse of m[m]1.47E+0PEREUse of m[m]1.47E+0[m]n-renewable primary ernon-renewable primary er	STAGE         tio       state       state       state       state         Line       Duin       and	DUCT STAGEON PROCESS STAGEImage: Discrete biological strateImage: Discrete bio	DUCT STAGEON PROCESS STAGEImage: Display to the parameter of	DUCT STAGE         ON PROCESS STAGE         USE S           U         DUCT STAGE         DUST           D         DUCT STAGE         DUST           D         DUT         DUT           D         DUT         DUT           D         DUT         DUT           D         DUT         DUT           D         DUT	DUCT STAGE         ON PROCESS STAGE         USE STAGE           U         B	DUCT STAGE         ON PROCESS STAGE         USE STAGE           It on the state of the state o	DUCT STAGE         ON PROCESS STAGE         USE STAGE           USE STAGE         USE STAGE           UNIT         A143         A4         A5           USE STAGE         USE STAGE         USE STAGE           USC2FEQ]         102E+1<	DUCT STAGE         ON PROCESS STAGE         USE STAGE         USE STAGE         END           L         DOUT STAGE         DOUT STAGE	DUCT STAGE         ON PROCESS STAGE         USE STAGE         END OF LI           L         Dig UT         <	DUCT STAGE         ON PROCESS STAGE         USE STAGE         END OF LIFE ST           U         00 0 0 0 0 0 0 0 0 0 0 0 0 0 0 0 0 0 0	DUCT STAGE         ON PROCESS STAGE         USE STAGE         END OF LIFE STAGE           U         D <td< td=""><td>CONSTRUCTI NUCT STAGE         CONSTRUCTI ON PROCESS STAGE         USE STAGE         END OF LIFE STAGE         LD END OF LIFE STAGE         LD SY BOUN           UNCT STAGE         9 9 9 9 9 9 9 9 9 9 9 9 9 9 9 9 9 9 9</td></td<>	CONSTRUCTI NUCT STAGE         CONSTRUCTI ON PROCESS STAGE         USE STAGE         END OF LIFE STAGE         LD END OF LIFE STAGE         LD SY BOUN           UNCT STAGE         9 9 9 9 9 9 9 9 9 9 9 9 9 9 9 9 9 9 9

Caption for re-use; MFR = Materials for recycling; MER = Materials for energy recovery; EEE = Exported electrical energy; EEE = Exported thermal energy



Not all of the life cycle inventories applied in this study support the methodological approach for the waste and water indicators. The data are based on publications of industry. The indicators for waste and water of the system are evaluated, but contain a higher degree of uncertainty.

#### References

#### Institut Bauen und Umwelt

Institut Bauen und Umwelt e.V., Berlin(pub.): Generation of Environmental Product Declarations (EPDs):

#### **General Principles**

for the EPD range of Institut Bauen und Umwelt e.V. (IBU), 2013/04

# www.ibu-epd.de

#### /ISO 14025/

DIN EN /ISO 14025:2011-10/, Environmental labels and declarations — Type III environmental declarations — Principles and procedures

#### /EN 15804/

/EN 15804:2012-04+A1 2013/, Sustainability of construction works — Environmental Product Declarations — Core rules for the product category of construction products

#### PCR Part A

Institut Bauen und Umwelt e.V., Berlin (pub.): Product Category Rules for Construction Products from the range of Environmental Product Declarations of Institut Bauen und Umwelt (IBU), Part A: Calculation Rules for the Life Cycle Assessment and Requirements on the Background Report, V1.6 April 2017 www.bau-umwelt.de

#### PCR Part B

Institut Bauen und Umwelt e.V., Berlin (pub.): Product Category Rules for Construction Products from the range of Environmental Product Declarations of Institut Bauen und Umwelt (IBU), Part B: Requirements on the EPD for floor coverings, V1.4, September 2016 www.bau-umwelt.de

#### EN 1307

DIN EN 1307: 2014+A1:2016: Textile floor coverings - Classification

#### EN 14041

DIN EN 14041: 2008-05: Resilient, textile and laminate floor coverings - Essential characteristics

#### ISO 10874

DIN EN ISO 10874: 2012-04: Resilient, textile and laminate floor coverings - Classification

#### EN 13501-1

DIN EN 13501-1: 2010-01: Fire classification of construction products and building elements - Part 1: Classification using data from reaction to fire tests

#### ISO 15686

- ISO 15686: Hochbau und Bauwerke -Planung der Lebensdauer
- ISO 15686-1: 2011-05: Teil 1: Allgemeine Grundlagen und Rahmenbedingungen
- ISO 15686-2: 2012-05: Teil 2: Verfahren zur Voraussage der Lebensdauer
- ISO 15686-7: 2006-03. Teil 7: Leistungsbewertung für die Rückmeldung von Daten über die Nutzungsdauer aus der Praxis
- ISO 15686-8: 2008-06: Teil 8: Referenznutzungsdauer und Bestimmung der Nutzungsdauer

#### VDZ e.V.

Umweltdaten der deutschen Zementindustrie 2015

#### CPR

Construction Producs Regulation, Regulation (EU) No 305/2011 of the European Parliament and of the Council of 9 March 2011

#### PRODIS

Product Information System (PRODIS) of the European Carpet Industry, Gemeinschaft umweltfreundlicher Teppichboden e.V (GUT) and European Carpet and Rug Association (ECRA), http://www.pro-dis.info

#### REACH

Regulation concerning the Registration, Evaluation, Authorisation and Restriction of Chemicals (REACH), establishing a European Chemicals Agency (ECHA), European Union Regulation No 1907/2006, June 2017,

#### GaBi database 2017

GaBi Software-System and Database for Life Cycle Engeneering, thinkstep AG, Leinfelden-Echterdingen, service pack 33, 2017

#### ecoinvent 3.3

ecoinvent, Zurich, Switzerland, Database Version 3.3 15<sup>th</sup> August 2016

Institut Bauen und Umwelt e.V.	<b>Publisher</b> Institut Bauen und Umwelt e.V. Panoramastr. 1 10178 Berlin Germany	Tel Fax Mail Web	+49 (0)30 3087748- 0 +49 (0)30 3087748- 29 info@ibu-epd.com www.ibu-epd.com
Institut Bauen und Umwelt e.V.	<b>Programme holder</b> Institut Bauen und Umwelt e.V. Panoramastr 1 10178 Berlin Germany	Tel Fax Mail Web	+49 (0)30 - 3087748- 0 +49 (0)30 – 3087748 - 29 info@ibu-epd.com www.ibu-epd.com
CARPETS AND TO AND	Author of the Life Cycle Assessment Gemeinschaft umweltfreundlicher Teppichboden (GUT) e.V. Schönebergstraße 2 52068 Aachen Germany	Tel Fax Mail Web	+45 (0)241 96843 410 +45 (0)241 96843 400 mail@gut-ev.de www.gut-ev.org
BALSAN Surfaces textiles	<b>Owner of the Declaration</b> Balsan Corbilly D14 36330 Arthon France	Tel Fax Mail Web	+33 (0) 254 2916 00 +33 (0) 254 3679 08 cedric.charton@balsan.com www.balsan.com